

# Hedmark University College

Faculty of applied ecology and agricultural sciences

## BRAGE

Hedmark University College's Open Research Archive

http://brage.bibsys.no/hhe/

This is the author's version of the article published in

Journal of Wildlife Management

The article has been peer-reviewed, but does not include the publisher's layout, page numbers and proof-corrections

Citation for the published paper:

Husek, J., Panek, M., & Tryjanowski, P. (2014). Long-term trends and correlates of antler anomalies in roe deer. *Journal of Wildlife Management, 78*(8), 1486-1491.

doi: 10.1002/jwmg.780

1	21.07.2014

- 2 Jan Hušek
- 3 Hedmark University College
- 4 Faculty of Applied Ecology and Agricultural Sciences,
- 5 Campus Evenstad, 2480 Koppang, Norway
- 6 Phone: 0047/62430822
- 7 email address: jan.husek@hihm.no
- 8
- 9 RH: Hušek et al. Antler Anomalies in Roe Deer

### 10 Long Term Trends and Correlates of Antler Anomalies in Roe Deer

- 11 JAN HUŠEK, Faculty of Applied Ecology and Agricultural Sciences, Hedmark
- 12 University College, Campus Evenstad, 2480 Koppang, Norway
- 13 MAREK PANEK, Polish Hunting Association, Research Station, Sokolnicza 12, 64-020
- 14 Czempiń, Poland
- 15 PIOTR TRYJANOWSKI, Institute of Zoology, Poznań University of Life Science,
- 16 Wojska Polskiego 71C, 60-625 Poznań, Poland

17 **ABSTRACT** Length and structural complexity of antlers provide an indication of

18 individual quality in many ungulates in the context of female mate choice and trophy

19 hunting. Selectivity of hunters for individuals with various antler sizes may have bearing

- 20 on the population structure. It is less well understood, however, whether and how antler
- 21 anomalies may signal individual characteristics. We used data on 2,461 roe deer

22 (Capreolus capreolus) males harvested by stalking during 1966–2011 in western Poland

23 to test hypotheses explaining probability of occurrence of accessory, broken, and

24 malformed antlers. By employing a multinomial logistic regression, we showed that the

- 25 probability of occurrence of broken and malformed antlers increased in males older than
- 26 2 years. Probability of occurrence of accessory and, in young males, broken antlers was
- 27 higher in individuals with increased body weight. Occurrence of malformed antlers

28 decreased over the study period. Contrary to our prediction, we did not detect an effect of 29 distance to forest on the probability of malformed antlers occurring. We conclude that the 30 main premise of compensatory culling is not supported in roe deer. 31 **KEY WORDS**: Age, antler, body mass, *Capreolus capreolus*, habitat gradient, harvest, 32 malformation, trend, trophy. 33 Antlers of most *Cervidae* are believed to have developed primarily as signals for female 34 mate choice (Clutton-Brock 1982, Bubenik 1990a). The signaling function of antlers has 35 been supported by showing positive correlation between conspicuous traits of antlers, 36 such as size (i.e., length and mass) and structural complexity and some fitness surrogates. 37 Examples include correlation with lifetime reproductive output, sperm quality, and social 38 status in red deer (Cervus elaphus; Bartoš et al. 1988, Kruuk et al. 2002, Malo et al. 39 2005), body mass and immunological capacity in white-tailed deer (Odocoileus 40 virginianus; Harmel et al. 1989, Ditchkoff et al. 2001a), body mass in moose (Alces 41 alces; Solberg and Sæther 1994), and body mass and territorial status in roe deer 42 (*Capreolus capreolus*; Pélabon and van Breukelen 1998, Hoem et al. 2007, Vanpé et al. 43 2007).

Signaling function of antlers has also been scrutinized in the case of more subtle
structural characteristics, referred to as fluctuating and directional asymmetry. The
former and latter have been defined as small random and systematic differences,
respectively, in the shape between right and left antler. Fluctuating asymmetry may
reflect aspects of individual quality in some populations (e.g., Folstad et al. 1996,
Pélabon and van Breukelen 1998, Bowyer et al. 2001, Ditchkoff et al. 2001*b*, Mateos et

al. 2008) but not all (Kruuk et al. 2003, Bartoš et al. 2007). Directional asymmetry does
not serve as such a signal.

52 Less effort has been devoted to studying potential signaling function of antler 53 anomalies, such as accessory, broken, or malformed antlers. These conspicuous features 54 may provide signals for aspects of interspecific interaction such as mate choice or 55 territory establishment. For example, accessory antlers result from repeated injury of 56 tissue from which pedicles grow and are regrown and cast repeatedly once induced 57 (Bubenik and Hundertmark 2002). Formation of malformed antlers may also reflect 58 senescence as it is potentially affected by hormonal imbalance (Bubenik 1990a, von 59 Ueckermann 1995, Carrasco et al. 1997, Kierdorf and Kierdorf 2002). Malformed antlers may also signal sensitivity to Staphylococcal infection (Gal et al. 2011), and/or 60 61 inflammation (Topiński 1975). In addition, some other factors have also been suggested 62 to cause antler malformation such as pedicle amputation or excess of retinol derivative 63 retinoic acid (Kierdorf and Kierdorf 2011). 64 Our understanding of factors that control shape of antlers and occurrence of antler 65 anomalies in natural populations is still limited (Kierdorf and Kierdorf 2011). In this 66 study, we describe occurrence of accessory, broken, and malformed antlers in a 67 population of roe deer males harvested in western Poland. We test the following 3 hypotheses on the correlates of occurrence of these antler anomalies: 68 69 1. Probability of occurrence of accessory antlers is higher in older than younger

increases with time. Roe deer is among the species particularly responsive to
develop accessory antlers (Bubenik 1990*b*).

males. This prediction stems from the fact that the risk of repeated injury

Risk of antler breakage, which is primarily caused by severe injury, is random
in respect to age. Hence, we test the prediction that probability of occurrence of
broken antlers does not differ between young and old males.

- 76 3. Probability of occurrence of malformed antlers is nonrandom in respect to age,
- body mass, and habitat. We test the prediction that the occurrence of malformed
  antlers is higher in older and/or lighter inferior males and in individuals harvested
  at shorter distance from the forest. A series of studies from France have shown
- 80 that a higher quantity and/or quality of resources for roe deer may occur in open
  81 agricultural habitat compared to forest, particularly so during the period of antler
- growth in winter (Hewison et al. 2009; Abbas et al. 2011, 2013).

#### 83 STUDY AREA

84 We obtained data from the experimental area of the Polish Hunting Association Research

85 Station at Czempiń, Poland (52°08' N, 16°44' E; Mysterud et al. 2006). This is an

86 agricultural landscape of approximately 150 km<sup>2</sup> with a dense network of field roads,

87 drainage ditches, and other landmarks. Eighty percent of the area is agricultural. The rest

88 is covered by forest and human settlements. Roe deer inhabit mainly fields and

89 periodically use woodlot patches for resting, but parts of the local population live in small

90 forests up to 300 ha (Kałuziński 1982*a*, Pielowski and Bresiński 1982). Diet consists

91 predominantly of crop plants, mainly cereals, oil-seed rape, and grasses (about 75% of

92 the annual diet; Kałuziński 1982*b*).

93 METHODS

94 Study Species and Hunting Data

Roe deer are a small (approx. 20–30 kg) ruminant with rut season in July–August
(Andersen et al. 1998). Antlers of adult males are cast in November when their
testosterone levels are lowest. Immediate winter growth of new antlers follows and
mineralization is typically completed in February and March (Pielowski 1988, Sempéré
2001).

At the study site, hunting was allowed from 21 May to 20 October until 1975 and from 11 May to 30 September afterwards. Hunting license and separate permission is required to harvest each individual in a given area and time period. The hunting is regulated by Polish law and is executed by the Polish Hunting Association and local forest offices.

Roe deer bucks were killed by hobby hunters primarily for trophy hunting.
Foreign guest hunters were restricted to hunt in the company of local game managers. All
harvested animals were brought by the managers to the Research Station to prepare
carcasses, classify trophies, and determine age. At the Station, a group of the same 3
wildlife biologists across the entire period classified trophies into 4 groups: accessory
(presence of supernumerary beams), broken (beam breakage), malformed (stunted and/or
curved antlers), or normal antlers (Pielowski 1988; Fig. 1).

The same crew supervised estimation of age of harvested deer according to tooth replacement and wear based on a reference collection of known age mandibles for standardization (Pielowski 1988). Males were accurately aged by this method up to 13– 15 months with confidence, but the precision decreases rapidly in males older than 2 years (i.e., 25–36 months old; Hewison et al. 1999, Høye 2006, Mysterud and Østbye 2006). Hence, we defined 2 age classes as young (<36 months old) and old (>36 months

118 old) following Hewison et al. (2009) and Pélabon and van Breukelen (1998). Carcass 119 mass was defined as live weight minus head, viscera (intestines, stomach, liver, heart, and 120 lungs), and clotted blood. It was measured to the closest 1.0 kg during the hunting period 121 of 1966–1973 and to closest 0.1 kg during 1974–2011. Game managers visually 122 estimated distance of a kill site to the nearest forest edge in the field to the nearest 10 m 123 (for distance < 100 m) or measured the distance to the nearest 100 m by plotting the kill 124 site on a scale 1:25,000 map. 125 We used data on 2,461 bucks classified by the 4 antler types that were harvested

during the official hunting seasons of the period 1966–2011. Data on carcass mass were available for a subset of n = 2,428 bucks, and data on Euclidean distance to forest edge were available for a subset of n = 2,426 bucks. Data on age category, body mass, and

129 distance to forest were available for n = 2,400 bucks.

#### 130 Statistical Analysis

131 We used multinomial log-linear models to determine the influence of explanatory 132 variables on antler type with normal antlers as the reference category (Stroup 2013). We 133 included age category (young vs. old) and hunter type (local vs. foreign) as categorical 134 variables, and carcass mass, distance of kill site to forest, and year as continuous 135 variables. We included effect of hunter type as a covariate to control for known 136 differences in trophy selectivity between local and foreign hunters in our study area 137 (Mysterud et al. 2006). We considered effect of year to check for long-term trends in 138 occurrence of anomalies. We adopted a forward model selection strategy to reach the 139 final model for inference. We started with the null model (intercept only) and used the likelihood ratio test based on  $\chi^2$  distribution to test whether inclusion of any of the 140

141 explanatory variables, 1 by 1 (up to 2-way interactions), was supported in the final

142 model. Package effects for R was used to graphically represent the model terms (Fox and

143 Hong 2009).

144 **RESULTS** 

162

145 Accessory antlers and broken antlers typically occurred on only 1 side of the skull,

146 whereas malformed antlers most often grew on both sides (Table 1). Proportion of antlers

147 with anomalies among harvested bucks ranged from 0.65% for accessory antlers to

148 4.96% for malformed antlers (Table 1).

149 The model including the effect of age category was supported over the model including only the intercept (likelihood ratio test:  $\gamma_3^2 = 29.1$ ,  $P \le 0.001$ ). The effects of 150 carcass mass ( $\chi_3^2 = 22.9$ ,  $P \le 0.001$ ) and year ( $\chi_3^2 = 10.2$ , P = 0.02) were also supported. 151 The effects of distance to forest ( $\chi_3^2 = 6.2$ , P = 0.10) and hunter category ( $\chi_3^2 = 6.1$ , P =152 153 0.11) were not supported. The interactive term was supported over the additive effect of age category and carcass mass ( $\gamma_3^2 = 7.3$ , P = 0.06). The final model included the 154 155 interactive effects of age category and carcass mass and the additive effect of year. 156 The relative risk of growing an accessory antler increased by 1.65 for each 1-kg 157 increase in carcass mass (Z = 2.22, P = 0.03; Fig. 2). We did not detect an effect of age 158 category (Z = 1.16, P = 0.25) or year (Z = -0.40, P = 0.69) on the probability of a 159 harvested deer having accessory antlers, and we did not find an interaction between age 160 category and carcass mass (Z = -1.22, P = 0.22). 161 Probability of occurrence of broken antlers in a harvested deer was about twice as

163 of having broken antlers for younger males was 1.44, whereas it was 0.82 for older males

high in old compared to young males (Z = 2.32, P = 0.02; Fig. 3). The relative risk ratio

for a 1-kg increase in body mass (Z = -2.21, P = 0.03; Fig. 3). We did not detect an effect of year on the occurrence of broken antlers among harvested males (Z = 0.63, P = 0.53). Probability of occurrence of malformed antlers was about 4 times higher in old than young males (Z = 1.82, P = 0.07; Fig. 4a) and decreased over the years from about 0.072 in 1970 to about 0.024 in 2010 (Z = -3.22, P = 0.001; Fig. 4b). We did not detect any effects of carcass mass (Z = -0.69, P = 0.49) or an interaction between age category and carcass mass (Z = -0.86, P = 0.39).

#### 171 **DISCUSSION**

172 Antler development is driven by a complex neuro-hormonal regulation (Bubenik and 173 Bubenik 1990). Genetic foundation for development of antler size and structure has been 174 proved by demonstrating association between some allozyme genotypes and antler size in 175 roe deer (Hartl et al. 1998) and heritability of antler size and structure in red deer (Kruuk 176 et al. 2002) and white-tailed deer (Harmel et al. 1989, Williams et al. 1994, Lukefahr and 177 Jacobson 1998). In white-tailed deer, males with a higher level of heterozygosity had 178 larger antlers (Scribner and Smith 1990). Carrasco et al. (1997) hypothesized that antler 179 malformation found in a captive red deer male had genetic origin. However, neither 180 inbreeding nor heritability were correlated with antler deformities in a study on elk 181 (Cervus elaphus nelsoni) from Arizona (Hicks and Rachlow 2006). We rejected the 182 hypothesis that occurrence of malformed and broken antlers is random in respect to age 183 category, although we could not reject this hypothesis for accessory antlers. 184 Some other underlying factor correlated with age, rather than age itself, is likely

responsible for formation of malformed antlers. Higher probability of malformed antlersin males older than 2 years may be related to hormonal imbalance, a possible cause of

187 antler malformations (Bubenik and Bubenik 1990). Major limitation of our study in 188 identifying senescence as a main driver of hormonal imbalance lies in the inability to 189 reliably separate prime-aged males from truly senescent ones. Alternatively, reproductive 190 activity may affect hormonal balance. Higher levels of free cortisol in reproductively 191 active males compared to reproductively inactive males have been shown in other 192 mammals (e.g., Arctic ground squirrel [Spermophilus parryii]; Boonstra 2005). In roe 193 deer, only males older than 2 years engage in male-male competition (Hoem et al. 2007). 194 In addition, we found no evidence indicating a lower occurrence of malformed antlers in 195 larger bucks in better condition, which are expected to cope better with inflammations 196 and infections.

197 The hypothesis that antler injury happens randomly with respect to age was 198 rejected for broken antlers but not for accessory antlers. The hypothesis that occurrence 199 of accessory and broken antlers is random in respect to carcass mass was rejected for 200 both of these anomalies. The most likely explanation of these above observations is that 201 larger antlers are at higher risk of mechanical injury. Antler size correlates positively with 202 age and body mass in roe deer (Pélabon and van Breukelen 1998, Vanpé et al. 2007). 203 Superior males engage more often in contact fighting by antler wrestling (Wahlström 204 1994, Hoem et al. 2007). In old males, the relationship between occurrence of broken 205 antlers and carcass mass tended to be negative. This may be explained by increased 206 chance of antler injury in smaller and weaker males. Other sources of antler injury, (e.g., 207 breaking antlers by accidental entangling in a wire fence) may also be responsible for 208 some of the injury-caused anomalies. Less serious injury of antlers in velvet may result in 209 development of antler malformation rather than broken antlers.

210 Surprisingly, we found no effect of location of kill site to forest distance on the 211 occurrence of malformed antlers. Investment in the development of higher quality antlers 212 has been shown to depend on diet not only in roe deer, but also in white-tailed deer 213 (Harmel et al. 1989, Vanpé et al. 2007, Lehoczki et al. 2011). Sufficient supplies of 214 nutrients and micronutrients are required for antler development (Brown 1990, Lehoczki 215 et al. 2011). The single point, kill site, likely did not sufficiently reflect spatial variation 216 in resource quantity and quality of the individual's home range. Also, the location of 217 harvest is not likely representative of habitat use during winter (i.e., in the period of antler 218 development) because of individual movements and high habitat patchiness at our study 219 site. It would be of major interest to further elucidate the physiological mechanisms 220 behind development of anomalies in antler shape.

221 Local and foreign hunters may have different preferences for antler trophies at our 222 study site (Mysterud et al. 2006). However, we did not detect any effect of hunter type on 223 occurrence of antler anomalies among harvested males. In addition, both local and 224 foreign guest hunters harvested bucks with antler anomalies in all years of the study. 225 Distinguishing between just 2 hunter categories may not capture all aspects of spatio-226 temporal variation in hunting activity. Foreign guest hunters seek out both normal and 227 anomalous antler trophies and are dependent on the guidance provided by game managers 228 with local knowledge. The decrease over the years in total number of game managers at 229 our study site may have resulted in worsening of their local knowledge on the spatial 230 occurrence of interesting trophy bucks. However, it cannot be excluded that decrease in 231 occurrence of malformed antlers among harvested individuals in fact reflects true 232 population processes.

#### 233 MANAGEMENT IMPLICATIONS

234 Antler anomalies may be a desired trophy for hunters and as such may be exposed to 235 artificial selection. Compensatory culling has been suggested as a possible way towards 236 sustainable trophy hunting (Mysterud and Bischof 2010). The important premise of such 237 a practice is that by removing males with poor or anomalous antlers one removes males 238 of lower quality. Our study does not provide evidence to support this assumption. To the 239 contrary, we provide evidence that occurrence of accessory and broken antlers increases 240 in heavier males. In the roe deer, body mass provides a strong cue on phenotypic quality 241 as it is positively related to longevity and survival (Gaillard et al. 1997, 2000), probability 242 of weaning (Hamel et al. 2009), and fecundity (Hewison 1996, Hewison and Gaillard 243 2001). Despite the fact that we were unable to link senescence with the occurrence of 244 malformed antlers, it is apparent that removing a male with malformed antlers would 245 (most often) mean removing a male in reproductive age. As a result, we argue that bucks 246 with antler anomalies cannot be generally assumed of lower quality.

#### 247 ACKNOWLEDGMENTS

248 Z. Pielowski, W. Bresiński, R. Kamieniarz, and many local hunters helped collect field

249 data. We thank L. E. Loe, A. Mysterud, A. J. M. Hewison, L. Bartoš, and an anonymous

- 250 reviewer for comments and contributions to the previous versions of the manuscript. M.
- Angel and M. Lian kindly improved the language. JH was supported by the BEcoDyn
- 252 project at Hedmark University College.

#### **253 LITERATURE CITED**

Abbas, F., N. Morellet, A. J. M. Hewison, J. Merlet, B. Cargnelutti, B. Lourtet, J. M.
Angibault, T. Daufresne, S. Aulagnier, and H. Verheyden. 2011. Landscape

- fragmentation generates spatial variation of diet composition and quality in a
   generalist herbivore. Oecologia 167:401–411.
- Abbas, F., D. Picot, J. Merlet, B. Cargnelutti, B. Lourtet, J. M. Angibault, T. Daufresne,
- 259 S. Aulagnier, and H. Verheyden. 2013. A typical browser, the roe deer, may
- 260 consume substantial quantities of grasses in open landscapes. European Journal of
- 261 Wildlife Research 59:69–75.
- Andersen, R., P. Duncan, and J. D. C. Linnell, editors. 1998. The European roe deer: the
  biology of success. Scandinavian University Press, Oslo, Norway.
- 264 Bartoš, L., R. Bahbouh, and M. Vach. 2007. Repeatability of size and fluctuating
- asymmetry of antler characteristics in red deer (*Cervus elaphus*) during ontogeny.
  Biological Journal of the Linnean Society 91:215–226.
- Bartoš, L., V. Perner, and S. Losos. 1988. Red deer stags rank position, body weight and
  antler growth. Acta Theriologica 33:209–217.
- 269 Boonstra, R. 2005. Equipped for life: the adaptive role of the stress axis in male
- 270 mammals. Journal of Mammalogy 86:236–247.
- 271 Bowyer, R. T., K. M. Stewart, J. G. Kie, and W. C. Gasaway. 2001. Fluctuating

asymmetry in antlers of Alaskan moose: size matters. Journal of Mammalogy
82:814–824.

Brown, R. D. 1990. Nutrition and antler development. Pages 426–442 in G. A. Bubenik,

- and A. B. Bubenik, editors. Horns, pronghorns, and antlers. Springer-Verlag, New
  York, New York, USA.
- 277 Bubenik, A. B. 1990a. Epigenetical, morphological, physiological, and behavioral
- aspects of evolution of horns, pronghorns, and antlers. Pages 3–114 in G. A.

- Bubenik, and A. B. Bubenik, editors. Horns, pronghorns, and antlers. SpringerVerlag, New York, New York, USA.
- Bubenik, G. A. 1990b. The role of the nervous system in the growth of antlers. Pages
  339–359 *in* G. A. Bubenik, and A. B. Bubenik, editors. Horns, pronghorns, and
  antlers. Springer-Verlag, New York, New York, USA.
- Bubenik, G. A., and A. B. Bubenik, editors. 1990. Horns, pronghorns, and antlers.
- 285 Springer-Verlag, New York, New York, USA.
- Bubenik, G. A., and K. J. Hundertmark. 2002. Accessory antlers in male *Cervidae*.
- 287 Zeitschrift Für Jagdwissenschaft 48:10–21.
- 288 Carrasco, L., Y. Fierro, J. M. Sánchez-Castillejo, J. Hervás, J. Pérez, and J. C. Gómez-

289 Villamandos. 1997. Abnormal antler growth associated with testicular

290 hypogonadism in red deer. Journal of Wildlife Diseases 33:670–672.

291 Clutton-Brock, T. H. 1982. The functions of antlers. Behaviour 79:108–125.

292 Ditchkoff, S. S., R. L. Lochmiller, R. E. Masters, S. R. Hoofer, and R. A. Van Den

- Bussche. 2001*a*. Major-histocompatibility-complex-associated variation in
- 294 secondary sexual traits of white-tailed deer (*Odocoileus virginianus*): evidence for

295 good-genes advertisement. Evolution 55:616–625.

- 296 Ditchkoff, S. S., R. L. Lochmiller, R. E. Masters, W. R. Starry, and D. M. Leslie. 2001b.
- 297 Does fluctuating asymmetry of antlers in white-tailed deer (*Odocoileus*
- 298 *virginianus*) fellow patterns predicted for sexually selected traits? Proceedings of
- the Royal Society B-Biological Sciences 268:891–898.
- 300 Folstad, I., P. Arneberg, and A. J. Karter. 1996. Antlers and parasites. Oecologia
- 301 105:556–558.

302	Fox, J., and J. Hong. 2009. Effect displays in R for multinomial and proportional-odds
303	logit models: extensions to the effects package. Journal of Statistical Software
304	32:1–24.
305	Gaillard, J. M., J. M. Boutin, D. Delorme, G. VanLaere, P. Duncan, and J. D. Lebreton.
306	1997. Early survival in roe deer: causes and consequences of cohort variation in
307	two contrasted populations. Oecologia 112:502-513.
308	Gaillard, J. M., M. Festa-Bianchet, D. Delorme, and J. Jorgenson. 2000. Body mass and
309	individual fitness in female ungulates: bigger is not always better. Proceedings of
310	the Royal Society B-Biological Sciences 267:471-477.
311	Gal, J., K. Janosi, M. Marosan, and L. Sugar. 2011. Purulent inflammation of the basis of
312	antler in fallow deer (Dama dama) caused by Staphylococcus xylosus. Magyar
313	Allatorvosok Lapja 133:161–164.
314	Hamel, S., S. D. Côté, J. M. Gaillard, and M. Festa-Bianchet. 2009. Individual variation
315	in reproductive costs of reproduction: high-quality females always do better.
316	Journal of Animal Ecology 78:143–151.
317	Harmel, D. E., J. D. Williams, and W. E. Armstrong. 1989. Effects of genetics and
318	nutrition on antler development and body size of white-tailed deer. Texas Parks
319	and Wildlife Department, Austin, USA.
320	Hartl, G. B., A. J. M. Hewison, M. Apollonio, F. Kurt, and J. Wiehler. 1998. Genetics of
321	European roe deer. Pages 71–90 in R. Andersen, P. Duncan, and J. D. C. Linnell,
322	editors. The European roe deer: the biology of success. Scandinavian University
323	Press, Oslo, Norway.

- Hewison, A. J. M. 1996. Variation in the fecundity of roe deer in Britain: effects of age
  and body weight. Acta Theriologica 41:187–198.
- 326 Hewison, A. J. M., and J. M. Gaillard. 2001. Phenotypic quality and senescence affect
- 327 different components of reproductive output in roe deer. Journal of Animal
  328 Ecology 70:600–608.
- Hewison, A. J. M., N. Morellet, H. Verheyden, T. Daufresne, J. M. Angibault, B.
- 330 Cargnelutti, J. Merlet, D. Picot, J. L. Rames, J. Joachim, B. Lourtet, E. Serrano, E.
- Bideau, and N. Cebe. 2009. Landscape fragmentation influences winter body

mass of roe deer. Ecography 32:1062–1070.

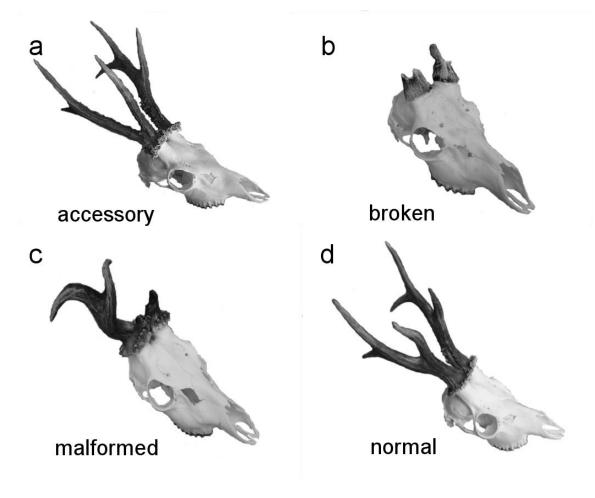
- Hewison, A. J. M., J. P. Vincent, J. M. Angibault, D. Delorme, G. Van Laere, and J. M.
- Gaillard. 1999. Tests of estimation of age from tooth wear on roe deer of known
  age: variation within and among populations. Canadian Journal of Zoology-Revue
  Canadienne De Zoologie 77:58–67.
- Hicks, J. F., and J. L. Rachlow. 2006. Is there a genetic basis for antler and pedicle
  malformations in reintroduced elk in Northern Arizona? Southwestern Naturalist
  51:276–282.
- Hoem, S. A., C. Melis, J. D. C. Linnell, and R. Andersen. 2007. Fighting behaviour in
  territorial male roe deer *Capreolus capreolus*: the effects of antler size and
- 342 residence. European Journal of Wildlife Research 53:1–8.
- 343 Høye, T. T. 2006. Age determination in roe deer a new approach to tooth wear
- evaluated on known age individuals. Acta Theriologica 51:205–214.
- 345 Kałuziński, J. 1982*a*. Dynamics and structure of a field roe deer population. Acta
- 346 Theriologica 27:385–408.

347	Kałuziński, J. 1982b. Composition of the food of roe deer living in fields and the effects
348	of their feeding on plant production. Acta Theriologica 27:457-470.
349	Kierdorf, U., and H. Kierdorf. 2002. Pedicle and first antler formation in deer:
350	anatomical, histological, and developmental aspects. Zeitschrift Für
351	Jagdwissenschaft 48:22–34.
352	Kierdorf, U., and H. Kierdorf. 2011. Deer antlers - a model of mammalian appendage
353	regeneration: an extensive review. Gerontology 57:53-65.
354	Kruuk, L. E. B., J. Slate, J. M. Pemberton, S. Brotherstone, F. Guinness, and T. Clutton-
355	Brock. 2002. Antler size in red deer: heritability and selection but no evolution.
356	Evolution 56:1683–1695.
357	Kruuk, L. E. B., J. Slate, J. M. Pemberton, and T. H. Clutton-Brock. 2003. Fluctuating
358	asymmetry in a secondary sexual trait: no associations with individual fitness,
359	environmental stress or inbreeding, and no heritability. Journal of Evolutionary
360	Biology 16:101–113.
361	Lehoczki, R., K. Erdelyi, K. Sonkoly, L. Szemethy, and S. Csanyi. 2011. Iodine
362	distribution in the environment as a limiting factor for roe deer antler
363	development. Biological Trace Element Research 139:168–176.
364	Lukefahr, S. D., and H. A. Jacobson. 1998. Variance component analysis and heritability
365	of antler traits in white-tailed deer. Journal of Wildlife Management 62:262–268.
366	Malo, A. F., E. R. S. Roldan, J. Garde, A. J. Soler, and M. Gomendio. 2005. Antlers
367	honestly advertise sperm production and quality. Proceedings of the Royal
368	Society B-Biological Sciences 272:149–157.

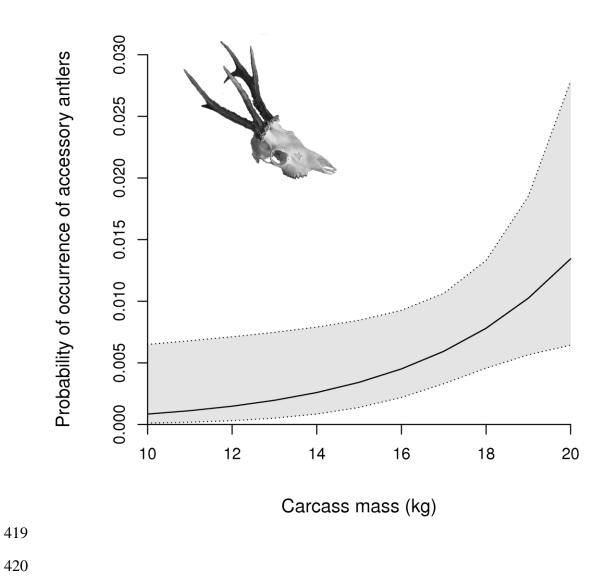
369	Mateos, C., S. Alarcos, J. Carranza, C. B. Sanchez-Prieto, and J. Valencia. 2008.
370	Fluctuating asymmetry of red deer antlers negatively relates to individual
371	condition and proximity to prime age. Animal Behaviour 75:1629–1640.
372	Mysterud, A., and R. Bischof. 2010. Can compensatory culling offset undesirable
373	evolutionary consequences of trophy hunting? Journal of Animal Ecology
374	79:148–160.
375	Mysterud, A., P. Tryjanowski, and M. Panek. 2006. Selectivity of harvesting differs
376	between local and foreign roe deer hunters: trophy stalkers have the first shot at
377	the right place. Biology Letters 2:632–635.
378	Mysterud, A., and E. Østbye. 2006. Comparing simple methods for ageing roe deer
379	Capreolus capreolus: are any of them useful for management? Wildlife Biology
380	12:101–107.
381	Pélabon, C., and L. van Breukelen. 1998. Asymmetry in antler size in roe deer
382	(Capreolus capreolus): an index of individual and population conditions.
383	Oecologia 116:1-8.
384	Pielowski, Z. 1988. Sarna [The roe deer]. PWRiL, Warsaw, Poland. [in Polish.]
385	Pielowski, Z., and W. Bresiński. 1982. Population characteristics of roe deer inhabiting a
386	small forest. Acta Theriologica 27:409–425.
387	Scribner, K. T., and M. H. Smith. 1990. Genetic variability and antler development.
388	Pages 460–474 in G. A. Bubenik, and A. B. Bubenik, editors. Horns, pronghorns,
389	and antlers. Springer-Verlag, New York, New York, USA.

390	Sempéré, A. J. 2001. Hormonal control of antlers during growth and mineralization
391	phases. Pages 69-85 in J. S. Sim, H. H. Sunwoo, R. J. Hudson and B. T. Jeon,
392	editors. Antler science and product technology. ASPTRC, Edmonton, Canada.
393	Solberg, E. J., and B. E. Sæther. 1994. Male traits as life-history variables: annual
394	variation in body mass and antler size in moose (Alces alces). Journal of
395	Mammalogy 75:1069–1079.
396	Stroup, W. W. 2013. Generalized linear mixed models: Modern concepts, methods and
397	applications. Taylor & Francis Group, Boca Raton, Florida, USA.
398	Topiński, P. 1975. Abnormal antler cycles in deer as a result of stress inducing factors.
399	Acta Theriologica 20:267–279.
400	Vanpé, C., J. M. Gaillard, P. Kjellander, A. Mysterud, P. Magnien, D. Delorme, G. Van
401	Laere, F. Klein, O. Liberg, and A. J. M. Hewison. 2007. Antler size provides an
402	honest signal of male phenotypic quality in roe deer. American Naturalist
403	169:481–493.
404	von Ueckermann, E. 1995. 2 Unusually formed wig antlers of roe deer (Capreolus
405	capreolus L 1758). Zeitschrift Für Jagdwissenschaft 41:146–150.
406	Wahlström, L. K. 1994. The significance of male-male aggression for yearling dispersal
407	in roe deer (Capreolus capreolus). Behavioral Ecology and Sociobiology 35:409-
408	412.
409	Williams, J. D., W. F. Krueger, and D. H. Harmel. 1994. Heritabilities for antler
410	characteristics and body weight in yearling white-tailed deer. Heredity 73:78-83.
411	
412	
413	Associate Editor: David Euler.

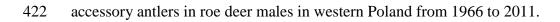
## 415 Figure Captions

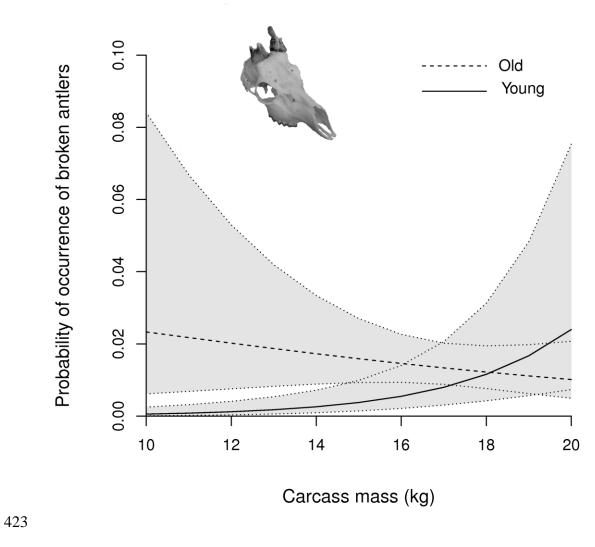


- 417 Figure 1. Examples of typical a) accessory, b) broken, c) malformed, and d) normal
- 418 antlers of roe deer males from western Poland.

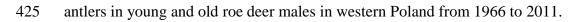


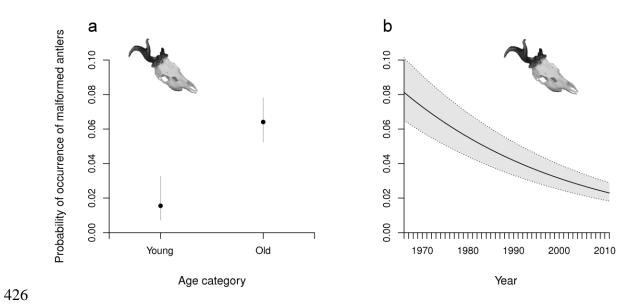
421 Figure 2. Effect (with 95% CI) of carcass mass on the probability of occurrence of





424 Figure 3. Effect (with 95% CI) of carcass mass on the probability of occurrence of broken





427 Figure 4. Effect (with 95% CI) of a) age and b) year on the probability of occurrence of

428 malformed antlers in roe deer males in western Poland from 1966 to 2011.

430	Table 1. Frequency of antler anomalies in the sample of 2,461 harvested male roe deer
431	from Czempiń, western Poland, 1966–2011. The following 3 males are not included in
432	the table: 1 buck had only a single antler pedicle; 2 bucks had both accessory and
433	malformed antlers, both of which had malformed antlers on the left side, 1 had accessory
434	antlers on the right side, the other buck had both accessory and malformed antlers on the
435	right side.

Antler type	Location of the anomaly on the skull			Sum of all cases
	Left antler	Both antlers	Right antler	
Accessory	5	2	9	16 (0.65%)
Broken	14	0	12	26 (1.06%)
Malformed	16	94	12	122 (4.96%)
Normal				2,294 (93.21%)