# Amphibian and benthic macroinvertebrate response to physical and chemical properties of Themi River, Arusha, Tanzania

## **Emmanuel Lyimo**



Master Thesis
Faculty of Applied Ecology and Agricultural Sciences

## HEDMARK UNIVERSITY COLLEGE

June 2012

### Contents

| 1. | Ir           | troduction1   |
|----|--------------|---|
|    | 1.1          | WATERSHED POLLUTION   |
|    | 1.2          | POLLUTION IN THEMI RIVER  |
| 2. | M            | lethods3  |
|    | 2.1          | STUDY AREA  |
|    | 2.2          | STUDY DESIGN  |
|    | 2.3          | CHEMICAL PROPERTIES   |
|    | 2.4          | PHYSICAL PROPERTIES   |
|    | 2.5          | DIVERSITY AND ABUNDANCE   |
|    | 2.6          | HABITAT DAMAGE6   |
|    | 2.7          | DATA ANALYSES6  |
|    | 2.           | 7.1 diversity and relative abundances6  |
|    | 2.           | 7.2 statistical data analysis   |
| 3. | R            | esults8   |
|    | 3.1<br>THE   | AMONG-SITE VARIATION IN WATER CHEMISTRY AND PHYSICAL CONDITIONS AT THEMI RIVER                              |
|    | 3.2          | AMPHIBIANS AND BENTHIC MACROINVERTEBRATES   |
|    | 3.3<br>MAC   | RELATIONSHIPS BETWEEN PHYSICAL-CHEMICAL PROPERTIES AND AMPHIBIAN AND ROINVERTEBRATE ABUNDANCE AND DIVERSITY |
| 4. | D            | iscussion   |
|    | 4.1 v        | ARIATION IN AMPHIBIAN AND MACROINVERTEBRATE ABUNDANCE AND DIVERSITY $oldsymbol{20}$                         |
|    | 4.2 H        | ABITAT DESTRUCTION  |
| 5. | $\mathbf{M}$ | Ianagement implications   |
| 6  | R            | eferences   |

#### **Preface**

This report is fulfillment of the master degree in applied ecology at Hedmark University, Faculty of applied ecology and agricultural science. The report focused on protection of fresh water ecosystem, by using invertebrates and amphibians and their response to habitat conditions to predict the level of human impact to the fresh water stream. Small organism particularly invertebrates have not been studied much in Tanzania rivers, therefore this report highlights where Tanzanian and environmental young researches should focus to increase the knowledge and protection of our environment.

| Emmanuel H. Lyimo | Place | Date |
|-------------------|-------|------|

#### Acknowledgement

I am herewith expressing my sincere gratitude to my supervisor Professor Peter Kiffney for his maximum supervision on my thesis writing from the start to the end. I am also express my appreciation to Hedmark University College management especially dean of faculty Professor Harry P. Adreassen and former international coordinator Barbara Zimmermann for their support form the first day I arrived. It would be of great pleasure to acknowledge Arusha Regional Commissioner Office department of environment for issued research permit. A great admiration goes to my family i.e. my mother, mama Lyimo, sisters and young brother Alex. My esteem goes to my godfather Dr. Lemwel Makando and family, and Uncle Peter Shayo and family for their great support through my life.

**Abstract** 

I hypothesized that variation in physical and chemical properties and habitat destruction of

the Themi River as a result of human activities would affect abundance and diversity of

amphibian and benthic macroinvertebrates.

Variation in habitat physical and chemical conditions, and amphibian and benthic

macroinvertebrate diversity and abundance were assessed in the Themi River of Arusha

municipality. These physical, chemical and biological conditions were assessed at forty

sampling stations across four river sections (monitoring sites) that were located above and

below municipal discharges. Water chemistry was evaluated by measuring the

concentrations of SO<sub>4</sub>, Cu<sup>2+</sup>, Cl<sup>-</sup>, Cr<sup>6+</sup>, NO<sub>3</sub><sup>-</sup>, PO4<sup>3-</sup>, NH<sup>4+</sup>, turbidity, dissolved oxygen, water

hardness (CaCO<sub>3</sub>) and pH. Water velocity, depth, width, temperature and damaged area were

also measured.

Shannon-wiener (H') diversity, abundance and habitat destruction varied significantly

among sampling stations. Diversity of amphibia and benthic macroinvertebrates decreased

with increased habitat destruction, and changes in the chemical and physical properties of the

river. These changes corresponded to changes in land use and discharges associated with

human activities. Fresh water is crucial resource for humans and freshwater organisms in the

Themi River. This study suggests that benthic macroinvertebrates and amphibians can be

used to monitor human impacts on the Themi River and other rivers in Tanzania.

**Key words:** Amphibians, benthic invertebrates, biomonitoring, chemical contaminants,

biodiversity, habitat damage, rivers

V

#### 1. Introduction

#### 1.1 Watershed pollution

Water plays a fundamental role in our daily life: drinking, bathing, cooking, washing, farming, garden irrigation, transportation, industrial raw materials, recreation and sport, production of hydroelectric power, building construction, and agriculture and wildlife survival (Igbozurike 1998; Simons, 1999; Ajibade, 2004).

There are significant pressures on freshwater ecosystems caused by human activities. Water availability and quality are deteriorating due to climate change and land use activities (mining, logging, industrial, sewage discharges) (Jahning, 2010). These activities introduce hazardous chemicals that suppress populations and diversity of aquatic organisms (UNEP, 1991; Boyer & Grue, 1995)

In Tanzania the major types of water pollution related to human activities are urbanization, industrialization, mining activities, poor management of heavy metals, and sewage systems (Moss, 1980). Both organic and inorganic pollutants are discharged to most urban rivers in developing countries especially in highly populated regions. Benzene (C<sub>6</sub>H<sub>6</sub>), ammonium nitrogen (NH<sub>3</sub>–N), phosphate (PO<sub>4</sub>), sulphate (SO<sub>4</sub>), chloride (Cl), magnesium (Mg), zinc (Zn), and lead (Pb) are among the common chemicals found in fresh water ecosystems that receive anthropogenic discharges (Kiffney& Clements, 1994; Ferrari *et al*, 2001; Sojka *et al*, 2008).

Physical characteristics of river systems and human alteration of these characteristics are among the other factors that influence biodiversity, population size and stream productivity of fresh water organisms i.e. fish, micro/macroinvertebrates and frogs (Townsend, 1989; Kime, 1998; Bögi et al, 2003). These factors include water velocity, turbidity, river depth and width as aquatic species generally select physical conditions that promote growth, survival and reproduction (Tevesz *et al*, 1980; Hutchinson, 1993; Averett *et al*, 1994; Collin and Ralph, 1999).

Freshwater organisms can, therefore, be sensitive to habitat destruction, and physical and chemical properties of their environment, hence they are commonly employed as biological indicators (Leland, Fend, Dudley, & Carter, 1989; Johnson et al., 2011).

Clements and Kiffney, (1994) reported that benthic invertebrates communities were altered at sites where zinc exceeded the EPA US water quality standards. Furthermore, Ferrari (2001) reported that tadpole's (*Bufo arenarum*) mortality rate was 53% at nominal concentrations of 4 ppm cadmium chloride. Mwingira (2006), in a study of urban wetland pollution in Dar es Salaam region (Tanzania), reported that, pH and biological oxygen demand of the Kiziga River was higher than the criteria required by national standards, which contributed to the loss of aquatic organisms compared to nearby reference streams.

#### 1.2 Pollution in Themi River

The Themi River runs through the town of Arusha with population of 1,288,088 and growth rate of 4.0% annually. Therefore a growing population and industries threaten habitat suitability and productivity of this urban river (Mkuula, 1993). For example, nutrients in municipal discharge can cause the formation of algal blooms, which leads to deoxygenating of stream habitat that can reduce the fitness of stream organisms (Covich, 1993). It is difficult to isolate which factor or factors influence the diversity and abundance of organisms in natural ecosystems: Kiffney & Clements (1994) acknowledge that, separating natural community structure from variation caused by anthropogenic disturbance is one of the greatest challenges in stream biomonitoring studies. However, field studies provide an opportunity to investigate whether the distribution and abundance of organisms changes in the face of human modification of the landscape.

Residences and industrial sewage are discharged untreated into the Themi River. Other industries also discharge untreated effluent directly to Themi streams through concrete pipes and tributaries. Furthermore the stream is bordered by car washes, small farms and vegetable gardens, which potentially discharge chemicals into or damage river habitat. This situation motivated me to develop a study in this river ecosystem. My objectives were to identify the chemical and physical properties that may contribute to variation in abundance and diversity of amphibians and benthic macroinvertebrates of the Themi River; Specifically, I wanted to examine the evidence for human activities affecting chemical and physical properties of this system, which, in turn, alter species diversity and abundance of river organisms.

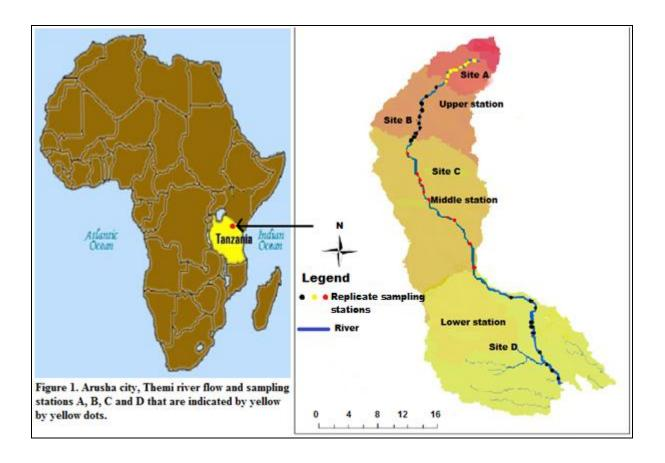
#### 2. Methods

#### 2.1 Study area

Themi River is located in the Arusha municipality, north east of Tanzania, at the latitudes of 2° and 6° south and longitudes 34.50° and 38° east. Annual temperatures range from 13° to 30° Celsius; during the wet season (February-June/October-December) the area receives from 1609 to 1825 mm and 425 to 745 mm of rainfall in the dry season (July-September) (Kaihura & Kingamkono, 2003). Arusha experiences an eastern prevailing wind from the Indian Ocean, about 400 km east. A number of factories are located within the watershed including a brewery, tire production, fiberboard plant, and large pharmaceutical companies. The source of the Themi starts along the slopes of Mt. Meru at Olgilai village about 1700 m above sea level, and flows through Arusha town at an altitude of 1254 m (Falling Rain Genomics, 2010). The river joins the Kikuletwa River in Simanjiro district at Manyara region. The Themi is approximately 50-60 kilometres long.

#### 2.2 Study design

To test my hypothesis that human activities affect the chemical, physical and biological conditions of the Themi River, I selected four monitoring sites along a 60 km section of the river (Figure 1). These sites have different characteristics in terms of how they are affected by human activities, and my hypothesis is addressed through assessment of the biological, physical and chemical variation at these sites. The following sites were identified: A and B, which were not affected by agricultural or sewage discharge; site C which was affected by industrial and sewage discharges, car washes and farms lands; and D, which was affected by agricultural and polluted water flowing from C. Site A started 2 km from Mt. Meru forest reserve, station B was 20 km from site A, site C was 25 km downstream of site B, and site D was 15 km from site C (Figure 1). Four transects were located, one at each monitoring site, and at each transect there were 10 sampling stations where I collected invertebrates and amphibians, and measured chemical and physical properties of the river. Therefore, there were a total of 40 sampling stations along the study area. The distance from one sampling station to another was determined randomly by using a generated random numbers in R.



#### 2.3 Chemical properties

A total of 40 water samples (1500 ml each) were collected from the 40 sampling stations. These samples were brought to laboratory for analysis. The photochemical analysis of chloride, phosphate, nitrogen, ammonia, chromium, copper, sulfate and nitrate were conducted by DR/2010 HACH spectrophotometer (Kioussis, Wheaton, & Kofinas, 1999;Stratful, Scrimshaw, & Lester, 2001). The 1,5 diphenylcarbohydrazide method was used to analyze chromium hexavalent (Cr<sup>6+</sup>), Sulfa Ver 4 method for sulfate (SO<sub>4</sub>), salicylate method for ammonia (NH<sub>4</sub><sup>+</sup>), cadmium reduction method for nitrate (NO<sub>3</sub>) and bicinchoninate method for copper (Cu<sup>2+</sup>); the detection limit for the spectrophotometer was between 0 and 0.001 mg/L (HACH, 1997). Water hardness (CaCO<sub>3</sub>) was assessed using titimetric method, pH was analyzed using Orion star A111 meter and dissolved oxygen determined by Extech 407510 dissolved oxygen meter.

#### 2.4 Physical properties

Invertebrates generally display a clumped distribution, which is assumed to be related to the small-scale variability in a variety of factors including substrate composition, food abundance, flow conditions, and water depth (Townsend, 1989; Cortes et al., 2002). Therefore, water temperature and velocity, stream depth and width, and turbidity were recorded at the forty sampling stations accordingly. These factors have been observed to influence and alter diversity and abundance of amphibians and benthic macroinvertebrates (Kiffney and Clements, 1994; Townsend et al 2002; Graça et al, 2004; Della Bell et al, 2010). Stream temperature was measured manually using a glass thermometer (Smith & Lavis, 1975). Turbidity (NTU) was measured by AQUA fast AQ 3010 turbidity meter. Stream velocities were measured by digital hand-held current meter No: 445 500. Stream depth and width at each sample station were measured using a tape measure. Three measurements of each physical property were taken at each of the 40 stations.

#### 2.5 Diversity and abundance

Benthic macroinvertebrates were collected using artificial substrate traps (cylindrical shape wire mesh; 75 cm circumference and 55 cm length); traps were filled with dry grasses and leaves (Murkin *et al*, 1994;Fenoglio, Agosta, Bo, & Cucco, 2002). Traps were placed at each transects and stations where water samples were collected; thus, there were total of 40 invertebrate trapping stations. Invertebrates traps were checked every 24 hours over a 96 hour period (Medeiros, Leblanc, & Coler, 1983; Batzer, 1998). After 96 hours, taps were collected and and stored in 70 % ethanol (Kiffney and Clements, 1994).

More than ten species of amphibia in the order Anura have been identified in Arusha National Park, which is in close proximity to the Themi river. These species include *Bufo gutturalis* (Guttural Toad), *Xenopus muelleri* (Mueller's Clawed Frog), *Ptychadena mascareniensis* (Mascarene Grass Frog), *Rana angolensis* (Common River Frog), *Strongylopus fasciatus merumontanus* (Striped Long-toed Frog), (Razzetti and Msuya, 2002). Adult amphibians were were captured by drift fencing and pitfalls traps made of plastic buckets (diameter 30 cm, 40 cm height) (*ibid*). Two drift fences each with 10 pitfalls traps were located on each side of the river bank in the same transects where artificial substrates were placed; therefore there was a total of 80 drift fences and pitfalls locations. Drift fences were made of plastic sheeting (550 cm length and 100 cm height) that was held

up by wooden poles (1.5 metre height). Pitfall traps were buried in the ground, with the opening flush with the ground surface. Traps were checked every day in the morning for 2 days (Heyer *et al*, 1994; Blomberg & Shine 1996; Halliday, 1996). To avoid vandalism, I recruited local community members to conduct help check trapping stations.

#### 2.6 Habitat damage

A systematic sampling survey was applied to assess habitat damage caused by human activities at each of my monitoring sites (see Figure 1). The upper site (A) had length of 20 km; the same length was assessed at the rest of the monitoring sites. Monitoring sites B and C had more than 20 km in length; therefore, I assessed the first 20 km of habitat starting at the boundary for each. Site D was 15 km long; therefore the entire length was surveyed. At each monitoring site I surveyed for human activity including trails, water diversions, vegetable gardens and sand mining. After identifying a disturbed section, I measured the area (length x width) of disturbed habitat including along the banks and in the stream.

#### 2.7 Data Analyses

#### 2.7.1 Diversity and Relative abundances

I used the Shannon-Wiener index of diversity to determine a adult amphibian and invertebrate diversity. Diversity and abundance were calculated for each sampling point (total of 40 points) whereby relative abundances were calculated based on pooling across individual samples at each monitoring sites (A, B, C and D). The relative abundances were obtained on Shannon wiener index calculations and recorded to the proportion of 0 to 1.

$$H = -\sum_{i=1}^S p_i \ln p_i$$
 The Shannon Wiener Index formula

H': - Shannon's diversity index

S: - Total number of species in the community (richness)

Pi: - Proportion of S made up of the i species

Lnpi: - Equitability (evenness)

#### 2.7.2 Statistical data analysis

I used one-way analysis of variance (ANOVA,  $\alpha$ = 0.05) to test the hypothesis that abundance and diversity of amphibians and benthic macroinvertebrates differed among the four monitoring sites (Clements and Kiffney, 1994; Rowe & Dunson, 1995 Hayford & Ferrington, 2005). There were many predictor variables (i.e., chemical properties) that were potentially correlated; therefore I ran principal component analysis in R to reduce the confounding effect of multiple correlated variables (McGarigal, Cushman & Stafford, 2000). All chemical properties mentioned above were included in the principal component analysis; physical properties were excluded from the principal component analysis as there was little evidence of correlation among both physical and chemical variables. I used a generalized lineal model (GLM) and backward selection of physical properties together with principal components of chemical variables to determine whether they predicted variation in amphibian and invertebrate abundance and diversity. Before analysis, data were evaluated with respect to the assumptions of parametric statistics (i.e., independency of variables, normal distribution and equal variance). Some of the variables did not meet the assumptions; therefore, these variables were log-transformed (log and log+1) (James, Hastie, & Sugar, 2000). I used R (version 2.13.1) to run ANOVA and the multivariate model.

#### 3. Results

# 3.1 Among-site variation in water chemistry and physical conditions at the Themi River

The variation in mean chemical concentration at the four monitoring sites reveals the degree and approximate location of pollution sources along my study area. Values for most measured chemicals were relatively low at sites A and B relative to C and D. For example, heavy metals, such as chromium and copper, were detected at site C and D but not at sites A and B (Table 1). There was also a trend for values to be higher for some variables at B relative to A: Chloride (Cl<sup>-</sup>) was 6× higher at B relative to A.

**Table 1.** Mean  $\pm$  S.E of chemical concentration along four monitoring sites of Themi River. N=10 sampled points at each site.

| Monitoring Sites                              |            |            |                  |             |  |  |  |
|---|------------|------------|------------------|-------------|--|--|--|
|   | A          | В          | C                | D           |  |  |  |
| SO <sub>4</sub> (mg/L)                        | 0          | 1.02±0.37  | 13.74±0.8        | 9.42±0.34   |  |  |  |
| Cl <sup>-</sup> (mg/L)                        | 9.72±2.26  | 42.55±1.02 | 48.5±0.21        | 47.05±0.79  |  |  |  |
| N0 <sub>3</sub> (mg/L)                        | 7.43±0.17  | 8.64±0.08  | 25.8±0.35        | 21.61±0.03  |  |  |  |
| $\operatorname{Cr}^{6+}(\operatorname{mg/L})$ | 0          | 0          | $0.04 \pm 0.005$ | 0           |  |  |  |
| $Cu^{2+}$ (mg/L)                              | 0          | 0          | $0.02 \pm 0.002$ | 0.002±0.001 |  |  |  |
| $PO_4^{3-}(mg/L)$                             | 0.63±0.002 | 0.55±0.02  | 3.16±0.13        | 2.4±0.03    |  |  |  |
| $NH_4^+$ (mg/L)                               | 0.46±0.03  | 1.15±0.34  | 8.16±0.19        | 6.17±0.19   |  |  |  |
| Turbidity (NTU)                               | 4.53±0.006 | 6.24±0.12  | 9.11±0.19        | 7.88±0.02   |  |  |  |
| DO  | 6.07±0.11  | 4.32±0.06  | 3.34±0.07        | 3.67±0.02   |  |  |  |
| Hardness (CaCO <sub>3</sub> )                 | 2.36±0.16  | 6.04±0.39  | 14.47±0.66       | 14.47±0.24  |  |  |  |
| pН  | 7.19±0.01  | 7.17±0.001 | 7.55±0.01        | 7.65±0.003  |  |  |  |

In general, physical characteristics were similar to the spatial trend shown with chemical characteristics though not for all variables. Temperature, habitat damage, river width, and depth increased while water velocity decreased downstream. The area of damaged habitat and water temperature increased abruptly at site C relative to upstream sites (Table 2).

Table 2. Mean±S.E of Physical characteristics along monitoring sites of Themi River

|   | Velocity<br>(m/s) | Width (m) | Depth (m)  | Temperature (°C) | Damaged<br>Area (m²) |
|---|-------------------|-----------|------------|------------------|----------------------|
| A | 2.133±0.07        | 5.69±0.33 | 0.342±0.08 | 14.15±0.09       | 11.31±1.76           |
| В | 1.552±0.07        | 7.25±0.56 | 0.359±0.07 | 15.67±0.21       | 19.2±1.76            |
| C | 0.672±0.04        | 6.41±0.42 | 0.731±0.24 | 23.58±0.16       | 88.26±9.1            |
| D | 0.259±0.02        | 9.19±0.72 | 0.567±0.06 | 25.204±0.08      | 35.49±7.6            |

#### 3.2 Amphibians and benthic macroinvertebrates

Ten species of amphibians (frogs) including 938 individuals were caught, identified and released back to the field. In addition, 14 benthic macroinvertebrates taxa and 4492 individuals were collected, identified and counted.

**Table.3.** Amphibian (frogs) species and their occurrence on Themi River.

| Species                   | Common Name               | Location      |
|---------------------------|---------------------------|---------------|
| Hyperolius nasutus        | Long Reed Frog            | A and B       |
| Hyperolius viridiflavus   |                           |               |
| ommatostictus             | Painted Reed Frog         | В             |
| Kassina senegalensis      | Bubbling Kassina          | A, B, C and D |
| Bufo gutturalis           | Guttural Toad             | B, C and D    |
| Ptychadena taenioscelis   | Spotted ridge frog        | B, C and D    |
| Rana angolensis           | Common river frog         | A, B, C and D |
| Hemisus marmoratum        | Mottled Shovel-nosed Frog | В             |
| Strongylopus fasciatus    | Striped Stream Frog       | A and B       |
| Phrynobatrachus keniensis | Cricket Frog              | A,B and C     |
| Ptychadena mascareniensis | Mascarene Grass Frog      | A,B,C and D   |

Some amphibians were abundant at all sites (e.g., *Ptychadena mascareniensis* and *Rana angolensis*), while others were found only at site B (i.e., *Hemisus marmoratum* and *Hyperolius viridiflavus ommatostictus*). Other species were located only at site A and B (i.e., *Strongylopus fasciatus* and *Hyperolius nasutus*) (Table 3 and Figure 2)

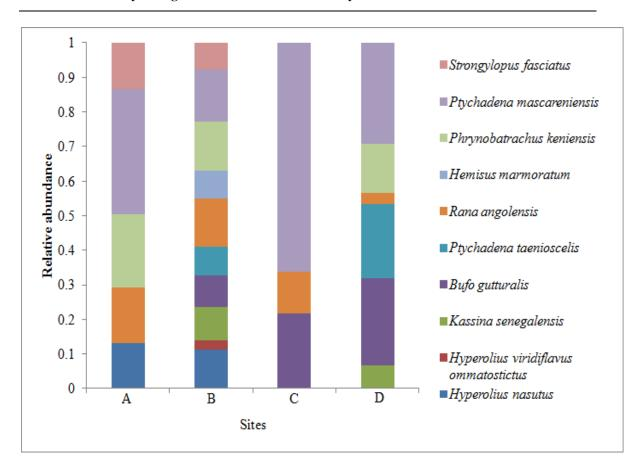


Figure 2. Relative abundance of amphibians, Themi River, Tanzania.

A diversity of benthic macroinvertebrates was observed. Mayflies, caddis-flies, alderflies and whirligig beetles i.e. (*Dinwutes spp.* and (*Aulonogyrus spp*) appeared to be sensitive to human disturbance as they were basically found only at sites A and B. The earthworm was the only taxa collected at all monitoring sites. Midge flies, liverfluke and fresh water snails were common at sites C and D (Table 4 and Figure 3).

 Table 4. Benthic macroinvertebrates species and their occurrence on Themi River.

| Species             | Family          | Common Name        | Location  |
|---------------------|-----------------|--------------------|-----------|
| Afronurus harrisoni | Heptageniidae   | Mayflies           | A & B     |
| Sialis spp          | Sialidae        | Alderfly           | A & B     |
| Apryonyx spp        | Leptophlebiidae | Mayflies           | A & B     |
| Microchaetus spp    | Acanthodrilidae | Earthworm          | A,B,C & D |
| Potamonemus spp     | Potamonautidae  | Fresh water crab   | B,C&D     |
| Aulonogyrus spp     | Gyrinidae       | Whirligig beetles  | A&B       |
| Caenis spp          | Caenidae        | Mayflies           | A&B       |
| Hydropsyche spp     | Hydropsychidae  | Caddis-fly         | A & B     |
| Baetis harrisoni    | Baetidae        | Mayflies           | A & B     |
| Calopteryx spp      | Calopterygidae  | Damselflies        | B&D       |
| Dinwutes spp        | Gyrinidae       | Whirligig beetles  | A&B       |
| Fasciola hepatica   | Fasciolidae     | Liverfluke         | C&D       |
| Beckidia spp        | Chironomidae    | Midge fly          | C&D       |
| Physella spp        | Physidae        | Fresh water snails | C &D      |

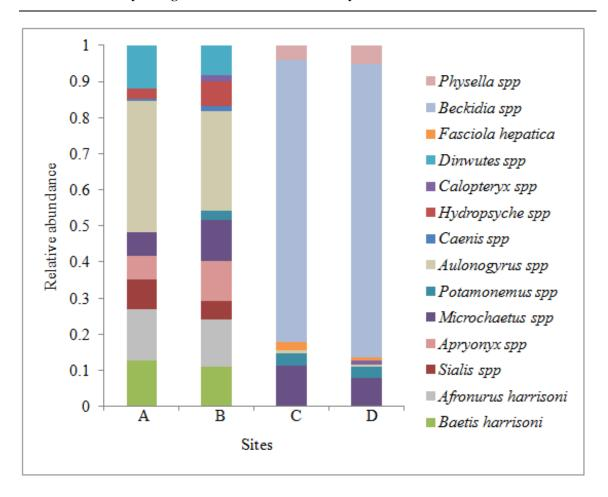
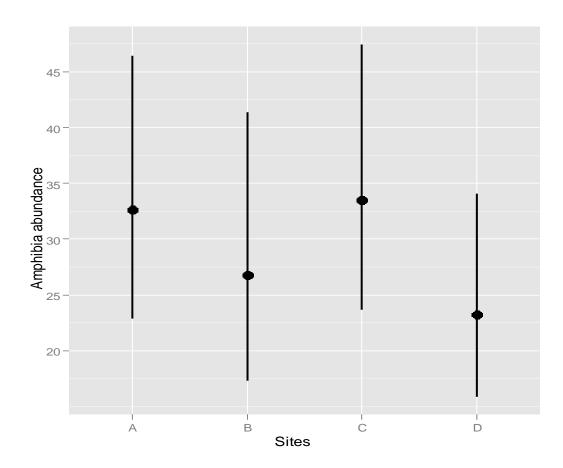


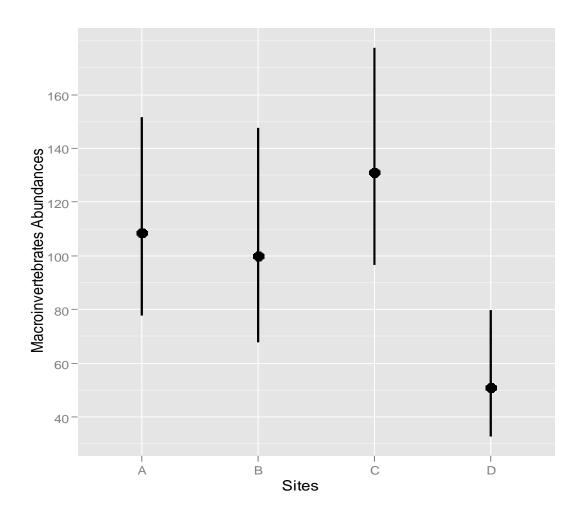
Figure 3. Relative abundance of benthic macroinvertebrates species, Themi River.

The ANOVA indicated no significant among site variation in amphibian abundances; mean abundances and standard errors indicated high overlap among sites (Figure 4).

However, the ANOVA model indicated significant among-site variation in benthic macroinvertebrates abundance  $\chi^2_{(3,36)}$  436.88, N=40, p=0.002). Invertebrate mean abundance was highest at C (mean abundance = 132 individuals) followed by A, B and (108, 100 individuals), and lowest at D (52 individuals) (Figure 5).



**Figure 4.** Mean amphibian abundances ( $\pm 95\%$  CIs) collected at four sites at Themi River, Tanzania.



**Figure 5.** Mean benthic macroinvertebrates abundances (±95% CIs) collected at four sites at Themi River, Tanzania. Site A is upstream of the disturbed area, B was little disturbed, C was located in the middle of a highly disturbed and polluted section, while site D was the most downstream site and was also considered disturbed and polluted.

The ANOVA model also indicated significant among-site variation in amphibian (F  $_{(3, 36)}$  =1.91, p <0.001) and invertebrate (F  $_{(3, 36)}$  =3, p <0.001) diversity. Amhibian diversity was lowest at C and D compared to A and B; amphibians diversity at Site B was more than two times higher than sites C and D (Figure 6). Invertebate diversity showed a pattern similar to amphibian diversity whereby sites C and D had lowest diversity compare to sites A and B; site B was almost twice diverse as site C and D (Figure 7).

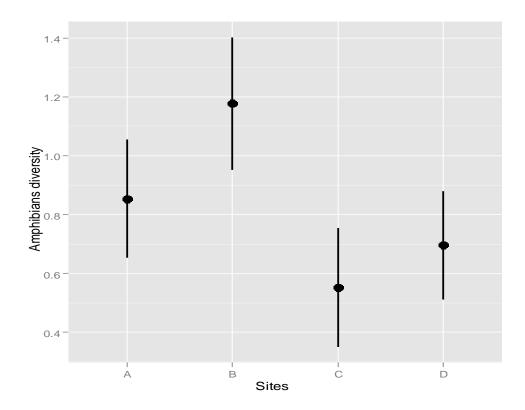
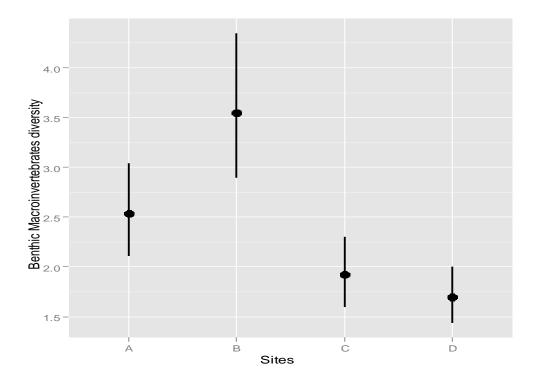


Figure 6. Mean Amphibians diversity (±95% CIs) at sites A, B, C and D of Themi River.



**Figure. 7.** Mean Benthic Macroinvertebrate diversity (±95% CIs) of sites A, B, C and D of Themi River.

# 3.3 Relationships between physical-chemical properties and amphibian and macroinvertebrate abundance and diversity

The first principal component (PC1) explained 86.6% of the variance in chemical properties measured at my study sites; therefore, this variable was used as a predictor in the generalized linear model (Table 5).

**Table 5.** Proportion of variance, standard deviation, and cumulative proportion derived from principal components results of the eleven chemical variables.

|                           | PC1   | PC2   | PC3   | PC4   | PC5   | PC6    | PC7   | PC8  | PC9  | PC10  | PC11  |
|---------------------------|-------|-------|-------|-------|-------|--------|-------|------|------|-------|-------|
| Standard deviation        | 18.97 | 6.9   | 2.62  | 0.99  | 0.49  | 0.26   | 0.13  | 0.11 | 0.01 | 0.003 | 0.002 |
| Proportion of<br>Variance | 0.866 | 0.115 | 0.017 | 0.002 | 0.001 | 0.0002 | 0     | 0    | 0    | 0     | 0     |
| Cumulative<br>Proportion  | 0.866 | 0.981 | 0.997 | 0.999 | 0.999 | 0.999  | 0.999 | 1    | 1    | 1     | 1     |

Sulphate, chloride, chromium, nitrate, copper, phosphate, ammonium, turbidity (NTU), and hardness (CaCO<sub>3</sub>) were positively correlated with PC1, while pH and dissolved oxygen were negatively correlated (Table 6).

**Table 6**. Correlation of chemical variables and PC1.

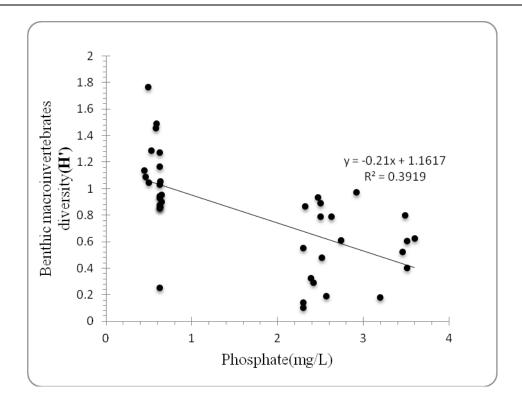
|                      | Correlation     |      |                  |                 |                  |                               |                              |           |       |                                  |       |
|----------------------|-----------------|------|------------------|-----------------|------------------|-------------------------------|------------------------------|-----------|-------|----------------------------------|-------|
| Chemical<br>Variable | SO <sub>4</sub> | Cl   | Cr <sup>6+</sup> | N0 <sub>3</sub> | Cu <sup>2+</sup> | PO <sub>4</sub> <sup>3-</sup> | NH <sub>4</sub> <sup>+</sup> | Turbidity | DO    | Hardness<br>(CaCO <sub>3</sub> ) | рН    |
| PC1                  | 0.81            | 0.98 | 0.47             | 0.83            | 0.53             | 0.77                          | 0.83                         | 0.93      | -0.99 | 0.84                             | -0.83 |

**Table.7.** Results from the multivariate model relating chemical and physical predictors to variation in abundance and diversity of amphibians and benthic macroinvertebrate (N=40 as number of sampled points for each variable in the model).

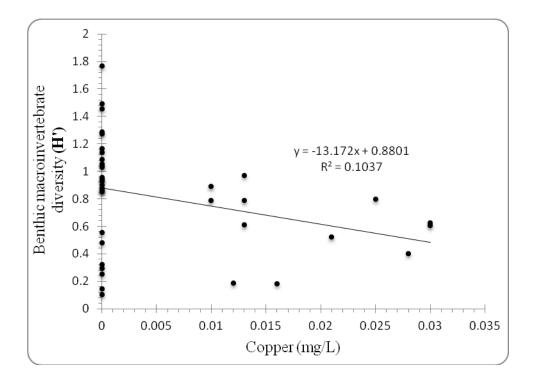
| Response                             | Parameter        | F-statistic | $\beta = \pm S.E$ | df   | P value | Transformation |
|--------------------------------------|------------------|-------------|-------------------|------|---------|----------------|
| variables                            |                  |             |                   |      |         |                |
| Amphibian                            | Temperature      | 10.57       | -0.036±0.012      | 1,38 | 0.002   | -              |
| diversity                            |                  |             |                   |      |         |                |
| Amphibian<br>Abundance               | River Width      | 5.19        | -0.742±0.114      | 1,38 | 0.028   | Logarithm      |
| Macroinvert<br>ebrates<br>diversity  | PC1-<br>Chemical | 7           | -0.041± 0.009     | 1,38 | 0.032   | -              |
| ·                                    | Temperature      | 25.9        | -0.089±0.017      | 1,38 | 0.001   | -              |
| Macroinver<br>-tebrates<br>Abundance | River Width      | 11          | -1.151±0.064      | 1,38 | 0.002   | Logarithm      |

Water temperature was negatively associated with amphibian diversity, while river width was negatively associated with amphibian and macroinvertebrates abundance (Table 7).

PC1 and water temperature were significant predictors of benthic macroinvertebrate diversity, with both covariates negatively associated with invertebrate diversity (table 7). The important chemicals variables contributing to PC1 were copper and phosphate. Shannon-wiener diversity of benthic macroinvertebrates declines with increases in phosphate (F  $_{(1, 38)}$  =26.21,  $\beta$  = -0.423±0.083, p <0.001) (Figure 8) and copper (F  $_{(1, 38)}$  =2.59,  $\beta$  = 15.441±5.95, p <0.013) (Figure 9).



**Figure 8.** Shannon-wiener diversity of macroinvertebrates in relation to phosphate concentration.



**Figure 9.** Shannon-wiener diversity of macroinvertebrates in relation to copper concentration .

#### 4. Discussion

#### 4.1 Variation in amphibian and macroinvertebrate abundance and diversity

I observed significant among site variation in amphibian diversity, and macroinvertebrate diversity and abundance, which appeared to correspond to changes in water chemistry and physical habitat condition thus providing support for my research hypothesis. My results are similar to other studies that demonstrated reductions in some freshwater populations as a result of anthropogenic alteration of riparian and aquatic habitat (Clements, 1994; Quinn et al., 1997; Hickey & Clements 1998).

Numerous studies have shown that humans alter the structure and function of river ecosystems, such as reducing certain benthic macroinvertebrate species and reducing diversity, through their activities (Ogbeibu & Oribhabor, 2002). An investigation of the Cape River, South Africa found that spatial and temporal changes in benthic invertebrate communities were correlated with physical-chemical quality of the river (King, 1983). Braukmann & Böhme (2011) showed salt pollution affected benthic macroinvertebrate in the Werra River, Germany: Shannon-wiener diversity was reduced between the upper and lower sections of the stream below discharges of chemical contaminants. Specifically, invertebrate diversity was negatively correlated with phosphorus, nitrate, ammonium-nitrogen, carbonate hardness, sulfate, chloride and calcium; the chemical changes were caused by agriculture and domestic wastewater. A similar spatial pattern was shown in my study as chemical concentration increased from upper to lower sites especially at site C where industrial effluents and domestic sewages discharged directly to the river. I also observed corresponding reductions in benthic invertebrate and amphibian diversity at sites C and D. Benthic macroinvertebrates are a diverse group and display variation in their tolerance to contaminants ranging from tolerant to sensitive taxa (Clements, 1999; Mandaville, 2002). Macroinvertebrates diversity was significantly higher at sites A and B compared to C and D, this changed was likely a result of loss of sensitive taxa that were replaced by an increase in tolerant species. In my study, Chironomidae was more abundant in highly polluted sites (e.g., D) compared to other sites, while other taxa, such as the Caenidae, were most abundant at my reference site (A). Winner et al (1975) described the distribution of benthic macroinvertebrates in streams dosed with copper for two and a half years; they found that choronimids were more abundant relative to other groups and thus more tolerant to a mean dose of 38 µg l<sup>-1</sup> copper.

My modelling results provide additional evidence that changes in invertebrate community structure was partly a result of changes in water chemistry. Temperature and principal component one (PC1) which represented the aggregated chemical measures were the most significant predictors of invertebrate diversity. Copper and phosphate were important components of PC1, and they were also negatively associated with invertebrate diversity. Temperature is an important environmental variable associated with aquatic and terrestrial organisms (Carter et al., 1996; Spindler, 2001); most aquatic organisms are ectothermic and thus the ambient environment determines their metabolic functions. In my study, some invertebrate families (i.e., Heptageniidae, Leptophlebiidae, Caenidae and Baetidae) were found mostly at the upper stream in a temperature range of 14 to 16 °C, while they were mostly absent at lower stream sites in a temperature range of 23 to 25 °C; mayflies have been reported to be sensitive to increased water temperature (Haidekker, 2005).

River width was the only significant predictor of macroinvertebrate abundance; this relationship was also shown in the Langat River, Malaysia (Azrina, Yap, Rahim Ismail, Ismail, & Tan, 2006). I am unsure of the mechanism(s) explaining the negative effects of river width on invertebrate abundance, but I hypothesize it was likely a result of factor(s) associated with width such as changes in water temperature or habitat damage.

Similar to invertebrates, amphibians were associated with variation in the physical and chemical properties of the river. For example, I observed 10 species at sites A and B but only 6 at sites C and D. River width and water temperature were the two predictor variables associated with amphibian abundance (width, negative slope) and diversity (temperature, negative slope). As with invertebrate abundance, changes in amphibian abundance with river width was likely a result of factors correlated with width such as habitat damage or water temperature. The negative relationship between water temperature and amphibian diversity is in agreement with other studies that have found amphibians sensitive to climatic variables. Increased water temperature can directly affect amphibians by reducing growth and survival but also can increase their susceptibility to pathogens (e.g., Blaustein et al. 2010).

It was my expectation that chemical properties of the river, such as chloride concentrations, would have a major impact on amphibian abundance and diversity (Hecnar and M'Closkey, 1996); however, this was not the case. This result might be due to relatively low chloride concentrations (i.e., 47 mg/L) at my study sites compared to other studies (e.g., Swadoski 2002). Swadoski (2002) showed that, amphibian abundance and diversity were consistently

low in wetlands where chloride levels exceeded 200 mg/L. In addition, the fact that changes in water chemistry were associated with changes in habitat structure and water temperature limit my ability to observe an effect of chemistry on amphibians. Furthermore, there were possibly unmeasured variables that affected amphibians. Some contaminants are associated with human waste and interfere with the hormonal system of amphibians altering sex determination, such as in early growing stages of Rana temporaria and Xenopus laevis, without inducing direct toxicological risk on species; the portion of females for both species decreased from controls to 1:12 to 1:2 mixture of sewage water with steroids and alklyphenol (Bögi et al, 2003). Therefore, if a female's reproduction decreases as a result of exposure to hormones, it might affect the population size of that species thereby leading to changes in species composition. Overall, my results support the notion that amphibians are excellent bioindicators. First, they are sensitive to changes in the environment because their permeable skin easily absorbs chemicals from the environment (Devilles and Exbrayat, 1992; Schuytema and Nebeker, 1998) and changes in moisture. Second, they are ectothermic thus sensitive to changes in temperature (McMenamin et al, 2008; Blaustein et al, 2010). Third, they are relatively species-rich along the Themi River exhibiting a range of life histories and vulnerability.

#### 4.2 Habitat destruction

Amphibians and benthic macroinvertebrates of Themi River were also influenced by changes in habitat characteristics along the Themi River. These organisms require relatively undisturbed habitat to grow, survive and reproduce (Blaustein et al, 1994: Covich, Palmer & Crowl, 1999). Habitat destruction and fragmentation have been identified as possible causes of large-scale amphibian declines (Houlahan & Findlay, 2003) and changes in benthic macroinvertebrate communities (Barton, 1977). The Themi River is surrounded by thousands of household that directly depend but impact river habitat. Thus, multiple land use changes were associated with the amount of disturbed habitat, which increased at sites C and D, where I also observed sharp declines in invertebrate and amphibian diversity.

#### 5. Management Implications

This is the first study that I am aware of that assessed the human impact on chemical, physical, and biological properties of the Themi River. Moreover, there are relatively few similar studies conducted in other parts of Africa, although this continent has one of the world's highest population growth rates, which threatens a variety of terrestrial and aquatic ecosystems. In recent years, management of stream biodiversity in presence of human encroachment has received much consideration (Allan & Flecker, 1993; Harding et al, 1998). I decided to study these impacts so as to highlight the magnitude and effects of aquatic pollution, and habitat destruction to population abundance and diversity of amphibian and benthic macroinvertebrates. These results will be used as one of the major source of information that will help in decision-making toward protection of freshwater and conservation of freshwater organisms since the Themi River is an important water source for humans and wildlife.

This was an observational study, therefore I cannot infer mechanisms explaining the variation I observed. A major issue in stream monitoring studies is that structural and functional characteristics change naturally from upstream to downstream (e.g., Vannote et al. 1980), so it is a challenge to separate natural variation in stream ecosystems with variation resulting from humans. In addition, I collected multiple samples within a transect, which may affect spatial independence. I recommend experimental studies that are based on my observational results. In addition I observed a decline in water level downstream; this might be caused by water diverted away from the main stream towards irrigation and other domestics use. These diversions also appears on neighboring rivers (i.e., Kikafu, Nduruma, Kikuletwa and Karanga). Studies should be designed to examine whether these diversion significantly affect water level and invertebrates and amphibians.

I recommend the following approaches to reduce the human impact to Themi watershed: (1) I advise the municipality and associated villages to reduce human activities in and along the Themi River including the collection of building materials (stones and sand from the river bed), development of vegetable gardens close to the banks, cleaning and washing businesses and the discharge of sewage through pipes and tributaries to the main stem river and (2) the Arusha urban water and sewage authority must treat sewage water before releasing to the river. Adopting these simple measures will ensure a sustainable source of freshwater, which is essential to human health and the persistence of aquatic organisms.

#### 6. References

- Ajibade, L.T. (2004). Assessment of water quality along River Asa, The Department of Geography, University of Ilorin, Nigeria.
- Allan J.D. & Flecker A.S. (1993) Biodiversity conservation in running waters. Bioscience, 43, 32-43.
- Allan J.D. & Johnson L.B. (1997) Catchment-scale analysis of aquatic ecosystems. Freshwater Biology, 37, 107-111
- Averett, R.C., Leenheer, J.A., McKnight, D.M. and Thorn, K.A. (1994). Humic substances in the Suwannee River, Georgia: interactions, properties and proposed structures. U.S Government printing papers.
- Azrina, M. Z., Yap, C. K., Rahim Ismail, A., Ismail, A., & Tan, S. G. (2006). Anthropogenic impacts on the distribution and biodiversity of benthic macroinvertebrates and water quality of the Langat River, Peninsular Malaysia. *Ecotoxicology and Environmental Safety*, 64(3), 337-347. doi: 10.1016/j.ecoenv.2005.04.003
- Barton, B. A. (1977). Short-term effects of highway construction on the limnology of a small stream in southern Ontario\*. *Freshwater Biology*, 7(2), 99-108. doi: 10.1111/j.1365-2427.1977.tb01661.x
- Blaustein, A. R., D. B. Wake, et al. (1994). "Amphibian Declines: Judging Stability, Persistence, and Susceptibility of Populations to Local and Global Extinctions." Conservation Biology **8**(1): 60-71.
- Blaustein, A. R., S. C. Walls, et al. (2010). "Direct and Indirect Effects of Climate Change on Amphibian Populations." Diversity 2(2): 281-313.
- Blomberg S., and Shine R., (1996). Reptiles In: W.J. Sutherland (Editor), Ecological census techniques: a handbook. Cambridge University Press, Cambridge, pp. 218-226.
- Bögi, C., Schwaiger, J., Ferling, H., Mallow, U., Steineck, C., Sinowatz, F. Kloas, W. (2003). Endocrine effects of environmental pollution on *Xenopus laevis* and *Rana temporaria*. Environmental Research, 93(2), 195-201. doi: 10.1016/s0013-9351(03)00082-3
- Boyer, T. and Grue, C. E. (1995): The need for water quality criteria for frogs, Environmental Health Preps. 103, 353–357.
- Braukmann, U., & Böhme, D. (2011). Salt pollution of the middle and lower sections of the river Werra (Germany) and its impact on benthic macroinvertebrates.

- Limnologica Ecology and Management of Inland Waters, 41(2), 113-124. doi: 10.1016/j.limno.2010.09.003`
- Carter, J.L., S.V. Fend, and S.S. Kennelly (1996). The relationships among three habitat scales and stream benthic invertebrate community structure. Freshwater Biology 35: 109-124.
- Clements, W. H. (1994). "Benthic Invertebrate Community Responses to Heavy Metals in the Upper Arkansas River Basin, Colorado." Journal of the North American Benthological Society 13(1): 30-44.
- Clements W.H. and Kiffney P.M. (1994). The influence of Elevation on benthic community responses to heavy metals in Rocky Mountains stream; Department of Fisheries and Wildlife Biology Forts Collins, CO 80523, USA.
- Clements, W. H. (1999). "Metal tolerance and predator–prey interactions in benthic macroinvertebrate stream communities." Ecological Applications 9(3): 1073-1084.
- Colin, R. T. and Ralph. R. (1999). Assessment of river health: accounting for perturbation pathways in physical and ecological space. Journal of fresh water Biology, Volume 41, Issue 2.
- Cortes, R. M. V., M. T. Ferreira, S. V. Oliveira, and D. Oliveira, (2002): Macroinvertebrate community structure in a regulated river segment with different flow conditions. River Res. Applic. 18:367–382.
- Covich, A.P., (1993): Water and Ecosystem. Page 40-45 in Gleick PH, ed. Water Chrisis. Oxford. Oxford University Press.
- Covich, A.P., Palmer M.A., and Crowl T.A. (1999): The role of Benthic Species in Freshwatwer Ecosystems. Zoobenthic species influence energy flows and nutrient cylcling. Biological report. Pg 119-127.
- Della Bella. V., Bazzanti. M., Dowgiallo. M.G. and Iberite. M. (2010). Macrophyte diversity and physico-chemical characteristics of Tyrrhenian coast ponds in central Italy: implications for conservation Developments in Hydrobiology, 1, Volume 210, Pond Conservation in Europe.
- Demichelis, S. O., de la Torre, F. R., Ferrari, L., García, M. E., & Salibián, A. (2001). Tadpoles Assay: Its Application to a Water Toxicity Assessment of a Polluted Urban River. *Environmental Monitoring and Assessment*, 68(1), 63-73.
- Deville, J. and Exbrayat, J.M. (1992). Handbook of ecotoxicological data. Ecotoxicity of chemical to amphibians, Vol I, Gordon and Breach Science Publisher, Great Britain.

- Falling Rain Genomics (1996-2010). Maps, weather, videos and airports of Arusha. http://www.fallingrain.com/world/TZ/26/Arusha.html 15/02/2011
- Fenoglio, S., Agosta, P., Bo, T., & Cucco, M. (2002). Field experiments on colonization and movements of stream invertebrates in an Apennine river (Visone, NW Italy). Hydrobiologia, 474(1), 125-130. doi: 10.1023/a:1016525315671
- Ferrari, L., Demichelis, S., De La Torre, F., Garcia, M. and Salibian, A.(2001). Tadpoles Assay: Its application to fresh water Toxicity assessment of polluted urban river. Environmental Monitoring and Assessment 68: 63–73, 2001.
- Graça, M. A. S., Pinto, P., Cortes, R., Coimbra, N., Oliveira, S., Morais, M., Carvalho, M. J., et al. (2004). Factors Affecting Macroinvertebrate Richness and Diversity in Portuguese Streams: a Two-Scale Analysis. International Review of Hydrobiology, 89(2), 151-164.
- Hach, (1997). DR/2010 Spectrophotometer Procedures Manual. Hach Company, Loveland, CO.
- Haidekker, A. (2005). The effect of wate temperature regime on benthic macroinvertebrates.

  A contribution to ecological assessment to river. Duisburg-Essen Puplocations.
- Halliday T.R., (1996) Amphibians. In: W.J. Sutherland (Editor), Ecological census techniques: a handbook. Cambridge University Press, Cambridge, pp. 205-217.
- Harding J.S., Ben®eld E.F., Bolstad P.V., Helfman G.S. & Jones E.B.D. (1998) Stream biodiversity: the ghost of land use past. Proceedings of the National Academy of Science, 95, 14843-14847
- Hayford, B. L., & Ferrington, L. C., Jr. (2005). Biological Assessment of Cannon Creek, Missouri by Use of Emerging Chironomidae (Insecta: Diptera). Journal of the Kansas Entomological Society, 78(2), 89-99.
- Heyer R.W., Donnelly M.A., McDiarmid R.W., Hayek L.A.C., Foster M.S., (1994).

  Measuring and monitoring Biological Diversity. Standard Methods for Amphibians,
  Smithsonian University Press.
- Hickey, C. W. and W. H. Clements (1998). "Effects of heavy metals on benthic macroinvertebrate communities in New Zealand streams." Environmental Toxicology and Chemistry 17(11): 2338-2346.
- Houlahan, J. E., & Findlay, C. S. (2003). The effects of adjacent land use on wetland amphibian species richness and community composition. *Canadian Journal of Fisheries and Aquatic Sciences*, 60(9), 1078-1094.

- Hutchison, G.E., (1993). A treatise on limnology. Vol. 4. The Zoobenthos. New York: John Wiley & Sons.
- Igbozurike, U.M. (1998) 'Water: The Endangered Spring of Life: Keynote Address at the 41st Annual Conference of the Nigerian Geographical Association, University of Uyo, Uyo, Nigeria.
- Jahning S.C. (2010). River Water Quality Assessment in Selected Yangtze Tributaries: Background and Method Development. Journal of Earth Science, Vol. 21, No. 6, p. 876–881
- James, G. M., Hastie, T. J., & Sugar, C. A. (2000). Principal Component Models for Sparse Functional Data. *Biometrika*, 87(3), 587-602.
- Johnson, P. T. J., V. J. McKenzie, et al. (2011). "Regional Decline of an Iconic Amphibian Associated with Elevation, Land-Use Change, and Invasive Species Declination. Conservation Biology **25**(3): 556-566.
- Kime, D., (1998). Endocrine disruption of fish. Kluwer Academic Publishers, Boston, Dordrecht, London.
- Kingamkono R.M.L., and Kaihura F.B.S. (2003). Spatial and Temporal characterisitcs of rainfall in Arumeru district, Arusha Region Tanzania. United Nation University. Shibuya-ku, Tokyo 150-8925 Japan. P 69-84
- Kioussis, D. R., Wheaton, F. W., & Kofinas, P. (1999). Phosphate binding polymeric hydrogels for aquaculture wastewater remediation. *Aquacultural Engineering*, 19(3), 163-178.
- Leland, H. V., Fend, S. V., Dudley, T. L., & Carter, J. L. (1989). Effects of copper on species composition of benthic insects in a Sierra Nevada, California, stream. *Freshwater Biology*, 21(2), 163-179. doi: 10.1111/j.1365-2427.1989.tb01356.x
- Lenat, D. R. (1988). Water Quality Assessment of Streams Using a Qualitative Collection Method for Benthic Macroinvertebrates. *Journal of the North American Benthological Society*, 7(3), 222-233.
- Smith, K., & Lavis, M. E. (1975). Environmental Influences on the Temperature of a Small Upland Stream. *Oikos*, 26(2), 228-236.
- Leland, H. V., S. V. Fend, et al. (1989). "Effects of copper on species composition of benthic insects in a Sierra Nevada, California, stream." Freshwater Biology 21(2): 163-179.
- Mandavile, M.S (2002). Benthic Macroinvertebrates in Freshwaters-Taxa tolerance values, metrics and protocols. Soil & and water conservations society of Helifax Pg 35-40

- Medeiros, C., R. Leblanc, et al. (1983). "An In Situ assessment of the acute toxicity of urban runs off to benthic macroinvertebrates." Environmental Toxicology and Chemistry **2**(1): 119-126.
- Mishra, A.S. and Nautiyal, P. (2011). Factors governing longitudinal variation in benthic macroinvertebratefauna of a small Vindhyan river in Central Highlands ecoregion (central India). Aquatic Biodiversity Unit, Department of Zoology, H.N.B. Garhwal University, Srinagar Garhwal 246174, Uttarakhand, India. Tropical Ecology 52(1): 103-112, 2011
- McGarigal.K., Cushman. S., & Stafford. S. (2000). Multivariate Statistics for Wildlife and Ecology Reseach. Springer Science + Business Media Inc. 233 Spring street, New York. NY 10013 USA. ISBN 0-387-98642-1. Pg 15 and 62
- McMenaminn, S.K., Hadly, E.A., & Wright, C.K. (2008). Climatic change and wetland desiccation cause amphibian decline in Yellow Stone National Park. Department of Biology, Stanford University, 301 Serra mall, Stanford, CA 95305-5020.
- Moss B, (1980), Ecology of fresh Waters, Reader in environmental science, University of East Anglia Norwich.
- Mkuula S. (1993). Pollution of wetland in Tanzania, Proceeding of seminar on the wetland of Tanzania, Morogoro, 27-29 November, 1991.
- Ogbeibu, A. E., & Oribhabor, B. J. (2002). Ecological impact of river impoundment using benthic macro-invertebrates as indicators. *Water Res*, *36*(10), 2427-2436.
- Parsons, B., Watmough, S., Dillon, P., & Somers, K. (2010). Relationships between lake water chemistry and benthic macroinvertebrates in the Athabasca Oil Sands Region, Alberta. Journal Of Limnology, 69(1s), 118-125. doi:10.4081/jlimnol.2010.s1.118
- Quinn, J. M., A. B. Cooper, et al. (1997). "Land use effects on habitat, water quality, periphyton, and benthic invertebrates in Waikato, New Zealand, hill-country streams." New Zealand Journal of Marine and Freshwater Research 31(5): 579-597.
- Razzetti, E., and Msuya, C.A. (2002). Field guide to the amphibians and reptiles of Arusha National Park. Varese Italy.
- Rowe, C. L., & Dunson, W. A. (1995). Impacts of Hydroperiod on Growth and Survival of Larval Amphibians in Temporary Ponds of Central Pennsylvania, USA. *Oecologia*, 102(4), 397-403.
- Swadoski, E. (2002) The impacts of chloride concentrations on wetlands and amphibian distribution in the Toronto region. Prairie perspective. Department of Geography University of Regina Regina, Saskatchewan Canada.

- Schuytema, G.S. and Nebeker, A.V. (1996). Amphibians toxicity data for water quality criteria chemical, Environmental Protection Agency. National Healt and Environmental Effects researchs Laboratory, Western Ecological division, Cirvallis, Oregon. EPA/600/R/124.
- Simons, I.G. (1999), Earth, Air and Water Resources and Management in the Late 20th Century., Edward Arnold, London, 254 pp.
- Sjoka, M., Ziola A., Frankowski, S., and Siepak, J. (2008). Application of Multivariate statistical techniques to evaluation of water quality in the Mala Welna River. Springer Science + Business media B.V 2007.
- Smith, K., & Lavis, M. E. (1975). Environmental Influences on the Temperature of a Small Upland Stream. Oikos, 26(2), 228-236.
- Spindler, P.H. (2001). Macroinvertebrate community distribution among reference sites in Arizona. Arizona Department of Environmental Quality OFR 00-05. Phoenix, AZ
- Stratful, I., Scrimshaw, M. D., & Lester, J. N. (2001). Conditions influencing the precipitation of magnesium ammonium phosphate. Water Research, 35(17), 4191-4199. doi: 10.1016/s0043-1354(01)00143-9
- Tevesz, M. J., Soster, F. M., and McCall P. L. (1980). The effects of size selective feeding by oligochaetes on the physical properties of river sediments; Journal of Sedimentary Research v. 50; no. 2; p. 561-568Cleve. State Univ., Dep. Geol. Sci., Cleveland, Ohio, United States.
- Townsend, C. R., 1989: The patch dynamics concept of stream community ecology. J. N. Amer. Benthol. Soc. 8: 36–50
- UNEP (1991), Fresh water pollution, United Nations environment program (UNEP) /global environment monitoring system (GEMS) Environment Library number 6, Nairobi.
- Vannote, R.L., Minshall, G.W., Cummins, K.W., Sedell, J.R., Cushing C.E. (1980). The river continuum concept Can .J. Fish Aquat. Sci. 37: 130-137
- Winner R.W., Van Dyke J.S., Caris N. & Farrel M.P. (1975). Response of macroinvertebrates fauna to a copper gradient in experimentally-polluted stream. Verhandlungen der Internationale Ver-einigun fur Theoretische und Angewandte Limnologies, 19, 2121-2127.